Quality Acrylic Bath

I C S Quality Acrylic Baths

Custom Manufacturing

www.ICSQUALITYBATHS.com

Clearwater, Florida

813-671-9505

Builder Series Bath - 504 HRD CR 60 x 22 x 20

6 flow adjustable and directional jets

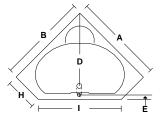
1 pump (1.25 BHP)

7.2Amps

(1) on/off Air Switch

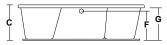
Silent air induction

Operating Gallons - 50 gal. reg. usage



Model: Specifications

(Cutout is 1" LESS than outside dimensions.)



60"	Α	Length

60" В Width Flat 20"

Height 22" С

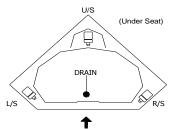
46" D **Back Corner to Center of Drain** Edge of Tub to Center of Waste Base of Tub to Center of Overflow

18" G **Bottom of Lip to Floor** 22" Right/Left Side of Tub

53.5" Front of Tub

Inside Bottom Dimension 40"L x 27"W (+/- 1/2")

Model: Pump Locations



Stand Facing Tub

THE TOTALLY INSULATED BATH...

Each Premium Bath is surrounded by high density urethane foam insulation.

THE INSULATION EFFECTIVELY...

Retains Heat Eliminates Motor Noise Eliminates In-Line Heater Protects Plumbing & Bath Shell



60"x60"x22" Shipping weight - 140lbs

Optional Features Available:

- * Tri-ssage Control with "3" Distinct Flow Rates * Mood or LED Light
- * Contoured Neck Support Pillow or Neck Jet Pillow
- * Polished Brass, Polished Chrome or Brushed Nickel Trim
- * Whirly Triple Spinning Jets